652 Series 440-237-3200 iseinc.com

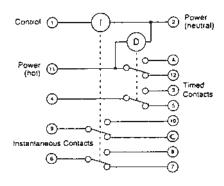
> The ATC 652 is a micro-processor-based timer with a 4-1/2 digit LCD display that can provide an indication of either preset time remaining or elapsed. There are five timing ranges covering time values from one millisecond to 199 hours 59 minutes. The unit has both an instantaneous relay output and a programmable relay output which can be programmed for any one of 14 different timing modes.

The timing range and mode are selected with an internal DIP switch. The time value is entered using the keypad on the front face. The programmed values are retained in memory and are secured in memory by a keypad lockout command. The keypad can also be used to perform secondary functions such as reset, immediate time out, time inhibit, changing the direction of the display, displaying the number of cycles run, and clearing the cycle counter.

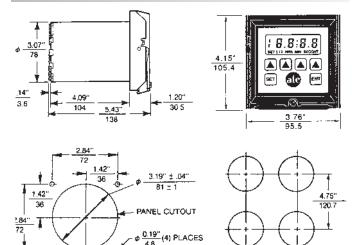
The Model 652 is housed in a standard 15-terminal, plug-in, round case. Models are available for operation on either 120 VAC or 240 VAC.

- Replaces Most Electro-Mechanical Timers
- Six Single-Cycle and Eight Repeat-Cycle Timing Modes
- Easy Programming 7/16" High LCD Display
- Sealed Faceplate
- Keypad Lockout of Time Setting
- Internal Cycle Counter
- Data Retention Memory with EEPROM Circuitry (652-8-2000, 652-8-2001 Models)
- Data Retention Memory with Lithium Battery (652-8-3000, 652-8-3001 Models)

WIRING

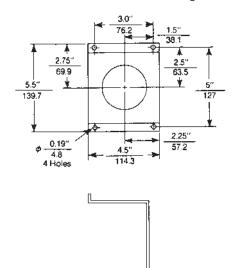


DIMENSIONS (INCHES/MILLIMETERS)



model 600-3-3950 surface mounting bracket

101.6



4.5" 114.3

SPECIFICATIONS-ALL MODELS			
TIMING RANGES	0.001 SEC to 19.999 SEC		
	0.01 SEC to 199.99 SEC		
	0.1 SEC to 1999.9 SEC		
	1 SEC to 199 MIN 59 SEC		
	1 MIN to 199 Hr. 59 MIN		
RESET TIME	ON-Delay, Interval, Reverse Start Delay		
	Reverse Start Interval, Momentary Start		
	Accumulator, Repeat Cycle-OFF First		
	Repeat Cycle-ON First, Repeat Cycle		
	Reverse Start-OFF First, Repeat Cycle		
	Reverse Start-ON First, Repeat Pulse		
	Repeat Pulse, First Pulse Immediate		
	Repeat Pulse-Reverse Start, Repeat Pulse,		
	First Pulse Immediate Reverse Start		
TIME SETTING	Front Panel Keypad		
TIME REPEAT ACCURACY	±0.005 SEC		
DISPLAY	LCD - 4 1/2 Digit, 7/16" High		
RELAY MECHANICAL LIFE	50,000,000 Operations		
INSTANTA- NEOUS RELAY OUTPUT	7 Amps Resistive, 240 VAC, 2 N.O.		
	2 N.C. Contact		
TIMED RELAY OUTPUT	7 Amps Resistive, 240 VAC, 2 N.O.		
	2 N.C Contact		
TEMPERATURE RATING	32° - 140°F (0° - 60°C)		
OPERATING POWER	120 or 240 VAC, +10%, -20%, 50/60 Hz		
TRANSIENT VOLTAGE PROTECTION	Metal Oxide Varistor		
NEMA RATING	NEMA 12		
TERMINALS	Screw Terminals		
MOUNTING	Plug In Case		
WEIGHT	Net: 25 oz.	Shipping: 30 oz.	

SPECIFICATIONS - 652-8-2000 & 652-8-2001		
RESET TIME	25 mSEC	
CONTROL VOLTAGE INITIATE TIME	25 mSEC	
MEMORY	EEPROM Circuitry	
POWER CONSUMPTION	5.2 VA	

\\\SPECIFICATIONS - 652-8-3000 & 652-8-3001		
RESET TIME	8 mSEC	
CONTROL VOLTAGE INITIATE TIME	8 mSEC	
MEMORY	Lithium Battery	
POWER CONSUMPTION	3.7 VA	

\\\ORDERING INFORMATION		
MODEL NUMBER	DESCRIPTION	
652-8-2000	Plug-in, Round Case Timer 120 VAC W/EEPROM Memory	
652-8-2001	Plug-in, Round Case Timer 240 VAC W/EEPROM Memory	
652-8-3000	Plug-in, Round Case Timer 120 VAC W/Battery Memory	
652-8-3001	Plug-in, Round Case Timer 240 VAC W/Battery Memory	
651-3-0128	Mounting Gasket, 1/8" Thick (Included With Timer)	
651-3-0129	Mounting Gasket, 1/4" Thick (Included With Timer)	
600-3-3950	Base Mounting Bracket	
652-3-0130	Replacement Lithium Battery (For -3000, -3001 Models)	

IS€, Inc.

10100 Royalton Rd., Cleveland, OH 44133 USA Phone: (440) 237-3200 Fax: (440) 237-1744 http://iseinc.com